ALIGNING TECHNOLOGY AND MARKETING: INFLUENCING FUTURE CAREER OPTIONTS

Presented by

Uni Rosales Yost CEO & Founder





My Journey

GoAskJay

Who is GoAskJay?

We love sharing our story...

We are a technology and marketing company that uses artificial intelligence to match products to the customer, and great humans to give those customers the experience they deserve.

We are an on-demand insurance and financial marketplace tailored for any stage of life for an individual or business. Essentially we take the guesswork out of covering life's risks and protection.

We are a happy team with a culture of mutual respect, trust and empowerment. Everyone, no matter the position, has the opportunity to share their opinion, offer suggestions and lead with purpose.

GoAskJay

Technology + Marketing -

Perfect Pairing!

GoAskJay





Technology & Marketing

- Customer Engagement
- Data Collection
- Data Analysis/Delivery
- Customer Experience
- UI/UX Design
- Other





2018-2028

Marketing Growth 8% Technology Growth 12%



MARKETING

Growth In Marketing

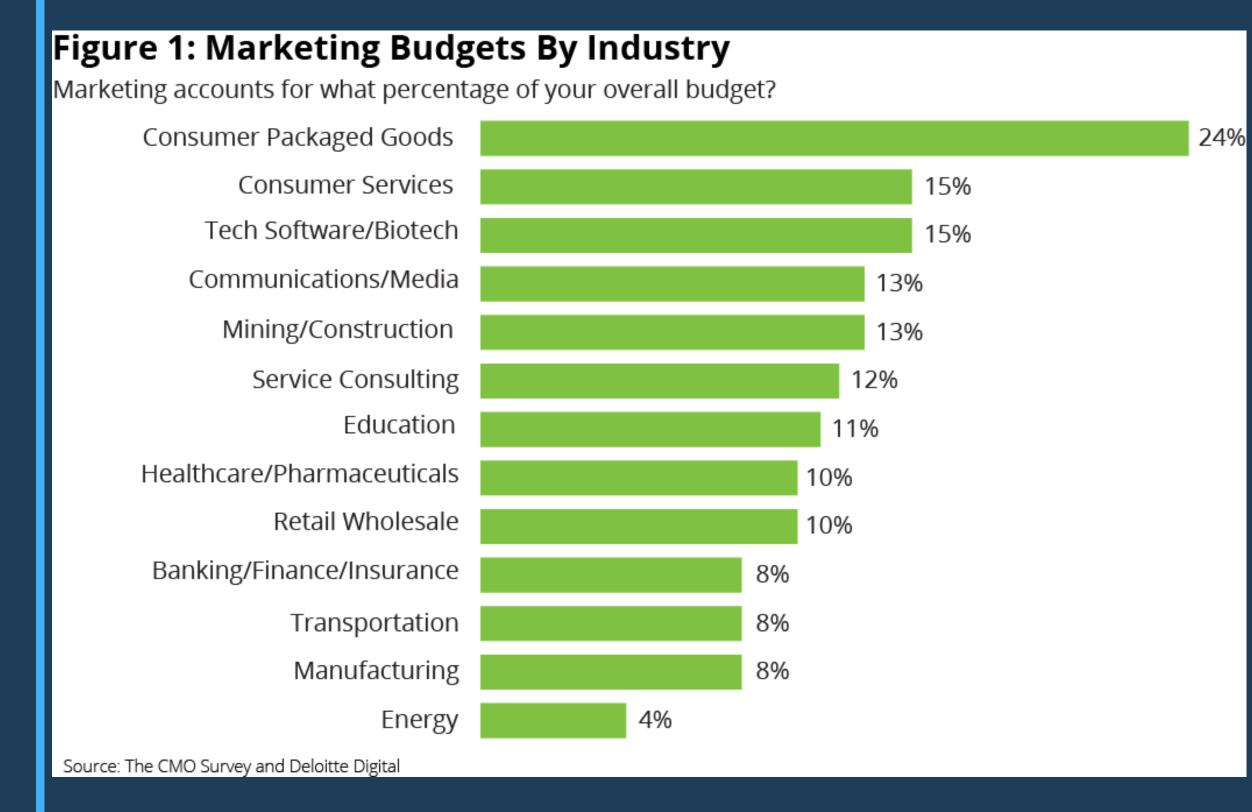
Growth Marketing is the blending of marketing, product, and engineering using KPI's that align - leads, signups, new users, downloads, etc.

Types Of Marketing

- Brand
- Digital
- Social Media
- Analytical
- Inbound/Outbound
- Content
- Email



Marketing Spend By Industry





TECHNOLOGY

Technology

Technology sector is growing and in demand.

The top techs in demand are:

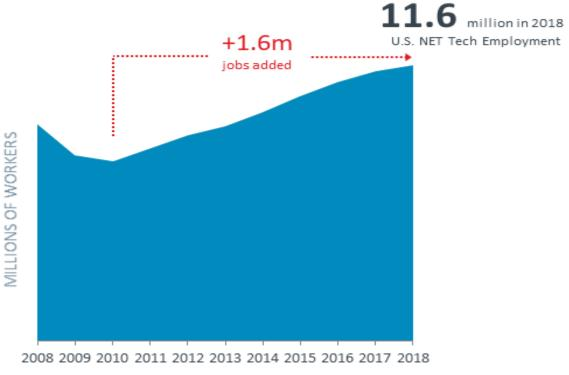
- Business Analyst
- Cyber Security
- Data Analysts
- Data Scientist
- Database Admin/Analysts
- Hardware/Software Engineer
- IT Consultant/Manager
- Network Admin/Engineer
- Software Developer/UI UX
- Many More



Tech Employment

GoAskJay

Tech Employment: a Major Contributor to Job Growth in the U.S. Economy



Source: CompTIA | U.S. Bureau of Labor Statistics | EMSI

Key Tech Employment Growth Drivers

		2010-2018 change	2010-2018 % change
Software Developers, Applica	itions	+386,900	+76%
IT Support Specialists		+190,200	+43%
Tech Occupations, Other*		+138,900	+69%
Systems Analysts		+90,000	+17%
CIOs / IT Managers		+82,900	+28%
Industrial Engineers		+69,800	+34%
Mechanical Engineers		+64,800	+27%
Web Developers		+58,800	+56%
Cybersecurity Analysts		+52,500	+91%
Network Architects		+50,800	+45%
	TOTAL	1,185,600	44%

*includes positions such as videogame designer, BI analyst, IT project management, etc.

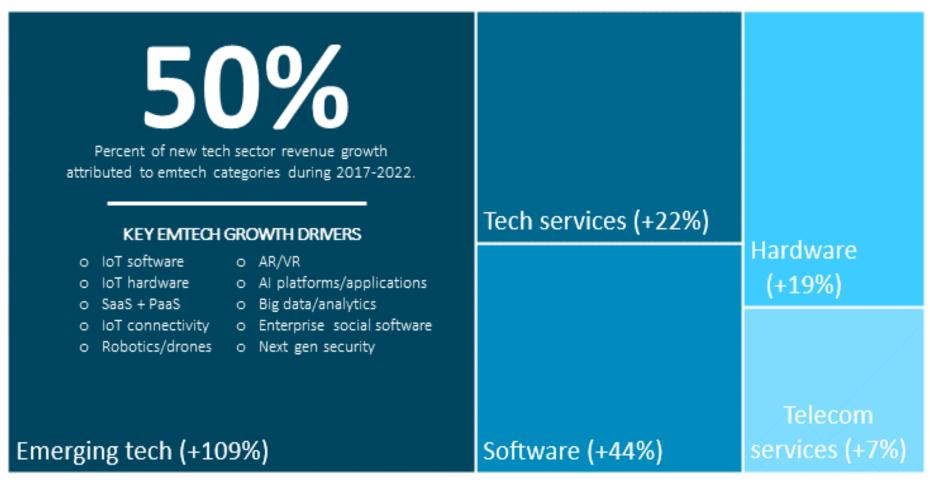
Source: CompTIA | U.S. Bureau of Labor Statistics | EMSI

Covers U.S. market only

Tech Revenues

Emerging Tech Categories Driving Revenue Growth

Estimated contribution of new global tech spending during the 2017-2022 time period | Source: IDC





Artificial Intelligence & Marketing



CRM & Customer Engagement



Connected Devices



Internet of Things (IOT)

"Opportunities don't happen. You create them."

-- Chris Grosser.

